

Barclays CEO Energy-Power Conference

Doug Pferdehirt, Chairman and CEO September 9, 2020

Disclaimer

Forward-looking statements

This communication contains "forward-looking statements" as defined in Section 27A of the United States Securities Act of 1933, as amended, and Section 21E of the United States Securities Exchange Act of 1934, as amended. Words such as "guidance," "confident," "believe," "expect," "anticipate," "plan," "intend," "foresee," "should," "would," "could," "may," "will," "likely," "predicated," "estimate," "outlook" and similar expressions are intended to identify forward-looking statements, which are generally not historical in nature.

Such forward-looking statements involve significant risks, uncertainties and assumptions that could cause actual results to differ materially from our historical experience and our present expectations or projections, including the following known material factors: risks associated with disease outbreaks and other public health issues, including the coronavirus disease 2019 ("COVID-19"), their impact on the global economy and the business of our company, customers, suppliers and other partners, changes in, and the administration of, treaties, laws, and regulations, including in response to such issues and the potential for such issues to exacerbate other risks we face, including those related to the factors listed or referenced below; risks associated with our ability to consummate our proposed separation and spin-off; unanticipated changes relating to competitive factors in our industry; demand for our products and services, which is affected by changes in the price of, and demand for, crude oil and natural gas in domestic and international markets; our ability to develop and implement new technologies and services, as well as our ability to protect and maintain critical intellectual property assets; potential liabilities arising out of the installation or use of our products; cost overruns related to our fixed price contracts or capital asset construction projects that may affect revenues; our ability to timely deliver our backlog and its effect on our future sales, profitability, and our relationships with our customers; our reliance on subcontractors, suppliers and joint venture partners in the performance of our contracts; our ability to hire and retain key personnel; piracy risks for our maritime employees and assets; the potential impacts of seasonal and weather conditions; the cumulative loss of major contracts or alliances; U.S. and international laws and regulations, including existing or future environmental regulations, that may increase our costs, limit the demand for our products and services or restrict our operations; disruptions in the political, regulatory, economic and social conditions of the countries in which we conduct business; risks associated with The Depository Trust Company and Euroclear for clearance services for shares traded on the NYSE and Euronext Paris, respectively; the United Kingdom's withdrawal from the European Union; risks associated with being an English public limited company, including the need for "distributable profits", shareholder approval of certain capital structure decisions, and the risk that we may not be able to pay dividends or repurchase shares in accordance with our announced capital allocation plan; compliance with covenants under our debt instruments and conditions in the credit markets; downgrade in the ratings of our debt could restrict our ability to access the debt capital markets; the outcome of uninsured claims and litigation against us; the risks of currency exchange rate fluctuations associated with our international operations; risks related to our acquisition and divestiture activities; failure of our information technology infrastructure or any significant breach of security, including related to cyber attacks, and actual or perceived failure to comply with data security and privacy obligations; risks associated with tax liabilities, changes in U.S. federal or international tax laws or interpretations to which they are subject; and such other risk factors as set forth in our filings with the U.S. Securities and Exchange Commission and in our filings with the Autorité des marchés financiers or the U.K. Financial Conduct Authority.

We caution you not to place undue reliance on any forward-looking statements, which speak only as of the date hereof. We undertake no obligation to publicly update or revise any of our forward-looking statements after the date they are made, whether as a result of new information, future events or otherwise, except to the extent required by law.

Strong foundational pillars

Balance sheet

Backlog

Business transformation

\$6.8B
Cash and Liquidity

\$20.6BTotal Company backlog

\$350M+
Targeted savings

- Increased cash and liquidity by \$1.2B in the second quarter
- Expect free cash flow to be positive in second half of year

- Resilient backlog in a difficult environment
- \$14.9 billion of backlog scheduled for 2021 and beyond
- Drive real change to ensure we maintain market leadership
- Targeted savings run-rate to be achieved by year-end


Strong balance sheet and extensive backlog provide us the flexibility to accelerate our business transformation

Balance sheet and backlog figures are as of June 30, 2020. Targeted savings and free cash flow estimates are as of July 29, 2020.



Confidence in 2020 outlook

Strong revenue coverage from backlog



Subsea – Revenue \$5.3–5.6b; EBITDA margin* at least 8.5%

- Revenue guidance fully supported by backlog when including Subsea Services revenue forecast for remainder of 2020
- Adjusted EBITDA margin expected to benefit in 2H from higher operating efficiency due to reduced impact of COVID-19, projects reaching key milestones and benefits of cost reduction initiatives

Technip Energies – Revenue \$6.3–6.8b; EBITDA margin* at least 10%

- Revenue guidance fully supported by backlog currently scheduled for execution in 2H 2020
- Adjusted EBITDA margin reflects strong contribution from Yamal LNG, which more than offsets growth in early stage projects (e.g., Arctic LNG 2)

Surface Technologies – Revenue \$950–1,150m; EBITDA margin* at least 5.5%

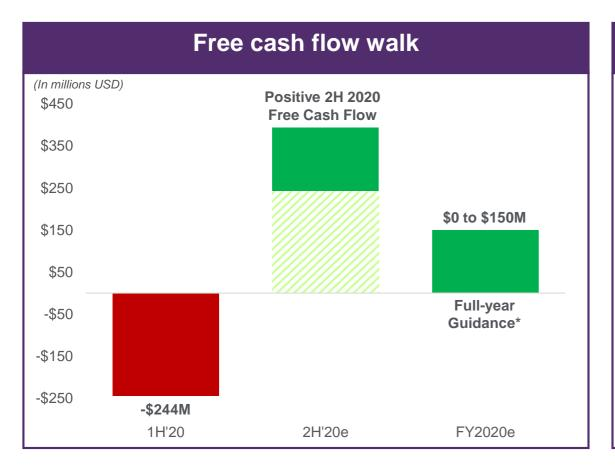
- Revenue decline (YoY) moderated by favorable business mix outside of North America, which represents approximately 60% of segment
- Adjusted EBITDA margin expected to benefit from aggressive cost reduction activities; positive EBITDA forecast in North America for full year

*Our guidance measure of EBITDA margin (excluding amortization related impact of purchase price accounting, and other charges and credits) is a non-GAAP financial measure. We are unable to provide a reconciliation to a comparable GAAP measure on a forward-looking basis without unreasonable effort because of the unpredictability of the individual components of the most directly comparable GAAP financial measure and the variability of items excluded from such measure. Such information may have a significant, and potentially unpredictable, impact on our future financial results.



Momentum drives positive free cash flow in second half

Full-year free cash flow¹ guidance of \$0 - \$150 million



Drivers of 2H 2020e improvement

(at midpoint of full-year guidance)

- Expect increase in total Company revenue, driven by backlog supported growth in Technip Energies
- Expect increase in total Company adjusted EBITDA, driven by improved operating efficiency in Subsea as COVID-19 impacts become more muted

^{*}Our guidance measure of free cash flow is a non-GAAP financial measure. We are unable to provide a reconciliation to a comparable GAAP measure on a forward-looking basis without unreasonable effort because of the unpredictability of the individual components of the most directly comparable GAAP financial measure and the variability of items excluded from such measure. Such information may have a significant, and potentially unpredictable, impact on our future financial results.



¹Free cash flow = cash flow from operations less capital expenditures; does not include estimated Yamal partner distributions (Mandatorily redeemable financial liability) of approximately \$235 million for the full-year, which is included in cash from financing activities.

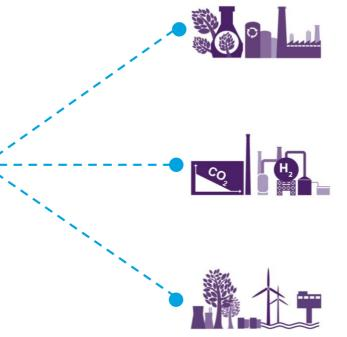
Delivering real solutions for the energy transition

Meeting the rising global demand for energy...

Energy paradox

...while decarbonizing the global energy system

Core competencies and capabilities in engineering technology and innovation project execution enable our approach



Lower / No-carbon solutions

- LNG
- Biofuels / Biochemicals
- CCUS and Blue hydrogen
- Circular economy

Decarbonization initiatives

- Automation
- Electrification
- Energy efficiency
- Product enhancement solutions

Carbon-free energy opportunities

- Green hydrogen
- Offshore wind innovation
- Tidal / wave energy



Key takeaways

- ▶ Strong balance sheet, extensive backlog provide flexibility to accelerate business and digital transformation
- ▶ Cost reduction, backlog visibility and resilient execution provide confidence in 2020 guidance
- Operational momentum expected to drive significant improvement in second half cash generation
- Core competencies and capabilities will enable the delivery of real solutions for the energy transition
- Remain committed to separation into two diversified pure-plays; strategic rationale unchanged

TechnipFMC