

47th Annual Scotia Howard Weil Energy Conference

Doug Pferdehirt, Chief Executive Officer

March 25, 2019

Disclaimer

Forward-looking statements

We would like to caution you with respect to any "forward-looking statements" made in this presentation as defined in Section 27A of the United States Securities Act of 1933, as amended, and Section 21E of the United States Securities Exchange Act of 1934, as amended. The words such as "believe," "expect," "anticipate," "plan," "intend," "foresee," "should," "would," "could," "may," "estimate," "outlook" and similar expressions are intended to identify forward-looking statements, which are generally not historical in nature.

Such forward-looking statements involve significant risks, uncertainties and assumptions that could cause actual results to differ materially from our historical experience and our present expectations or projections, including the following known material factors: risks related to review of our internal controls over certain information technology general controls and over period-end financial reporting and any resulting financial restatements, filing delay, regulatory non-compliance or litigation and the risk that additional information may arise during such review that would require us to make additional adjustments or identify additional material weaknesses; competitive factors in our industry; risks related to our information technology infrastructure and intellectual property; risks related to our business operations and products; risks related to third parties with whom we do business; our ability to hire and retain key personnel; risks related to legislation or governmental regulations affecting us; international, national or local economic, social or political conditions; risks associated with being a public listed company; conditions in the credit markets; risks associated with litigation or investigations; risks associated with accounting estimates, currency fluctuations and foreign exchange controls; risks related to integration; tax-related risks; and such other risk factors as set forth in our filings with the United States Securities and Exchange Commission.

We caution you not to place undue reliance on any forward-looking statements, which speak only as of the date hereof. We undertake no obligation to publicly update or revise any of our forward-looking statements after the date they are made, whether as a result of new information, future events or otherwise, except to the extent required by law.



Integration propels record quarterly orders











Blade Refinery expansion



Q1 2019 Announced awards





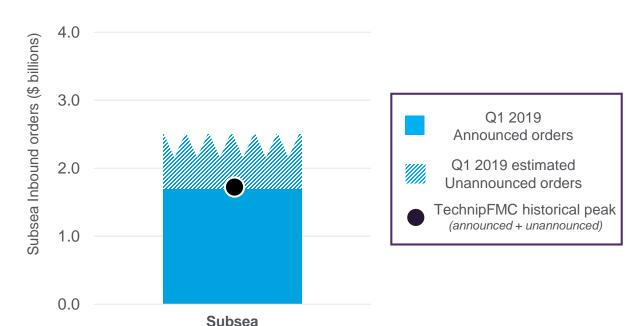






2019 Inbound orders off to strong start

Q1 2019e Subsea inbound orders Historical peak of Subsea inbound orders (TechnipFMC)



Inbound order strength across all sectors

Subsea

- Anticipate third consecutive year of order growth
- Increased iEPCI™ activity

Onshore/Offshore

- Diverse order intake; awards in offshore and downstream, including large reimbursable
- Greater visibility on inbound outlook driven by LNG

Surface

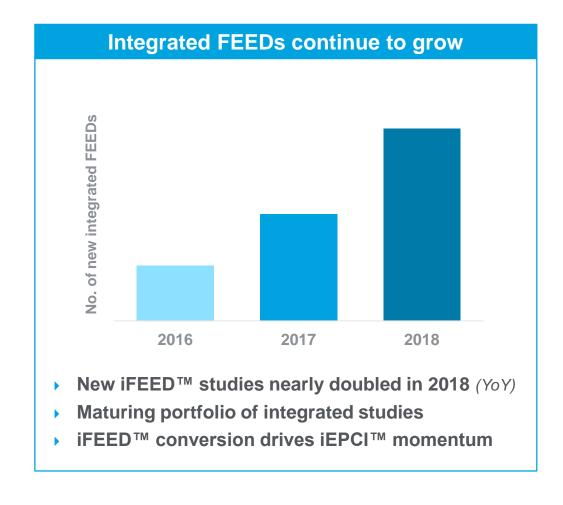
- International growth supported by increased activity in the Middle East
- Momentum builds for new technologies, integrated model

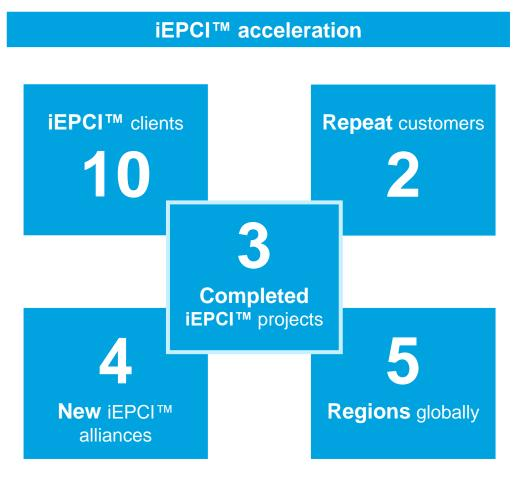
> Expect record quarterly Subsea inbound orders

iEPCI™: integrated engineering, procurement, construction and installation



iFEED™ is an enabler, drives momentum





iFEED™: integrated front end engineering and design

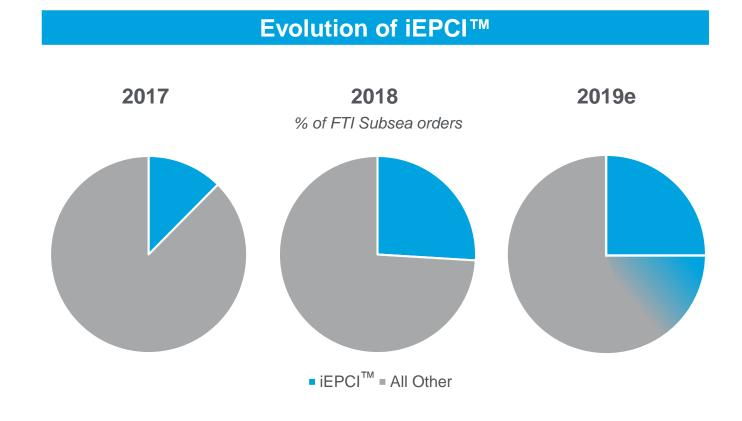


iEPCI™ continues to take share and drive growth

Growing and maturing iFEED™ portfolio inspires confidence in 2019 and beyond

Anticipate increased value of iEPCI™ awards in 2019e

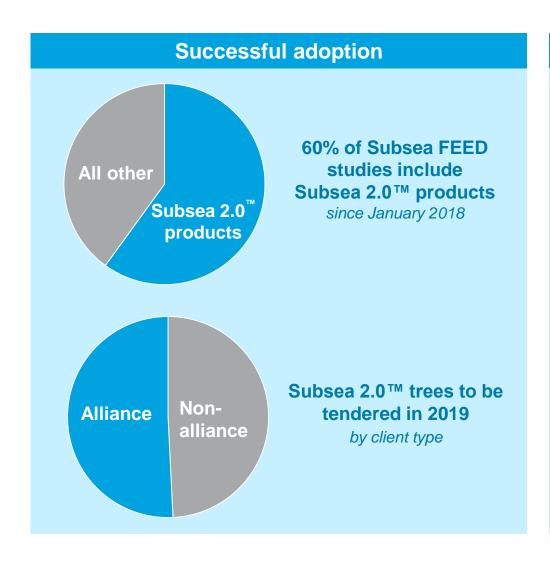
Strong customer qualification and adoption of new technology - Subsea 2.0™



Integrated projects likely to exceed 25% of 2019e Subsea inbound orders



Subsea 2.0™: Deploying next generation technology



Growing client acceptance



- Client acceptance and qualification growing for Subsea 2.0™
- Actively tendering Subsea 2.0™ production systems
- Successful deployment of Subsea 2.0™ with major deepwater clients



Strengthening our competitive position through collaboration

Investing in the future

Mozambique

- First oil and gas engineering center opened with ENHL, furthering strategic partnership
- Development of national content through knowledge transfer
- 90% of staff comprised of local workforce

Guyana

- New location to support second phase of Liza project and future projects
- First mover advantage leveraged through development of local apprentice program
- Trained Guyanese employees transitioning into operational teams

Strategic alliances









Four new iEPCI™ alliances

- Agreements in place to develop cost-effective, integrated Subsea projects
- Early engagement through concept selection key to project success
- Full scope of products and services available

Saudi Aramco agreements





- Joint Development Collaboration Agreement Catalytic Crude to Chemicals **Technology**
- State-of-the-art manufacturing, aftermarket and training facility for Surface Technologies

> First mover advantage and commitment to sustainability create differentiation for TechnipFMC



Well-positioned for the unfolding wave of LNG activity

Focused on select LNG opportunities **Targeting**

Projects globally

Across

Continents

With

Strategic partners

LNG leadership

Global production delivered

>20% Of operating LNG capacity⁽¹⁾

World's largest LNG trains delivered

- ▶ 50 year track record in LNG
 - World's first LNG Algeria (1964)
 - World's largest LNG trains Qatar
 - Largest Arctic project Yamal
- ▶ Pioneer in floating LNG (FLNG)
 - World's first FLNG delivered for Petronas Satu in Malaysia
- World's largest floating vessel Shell Prelude in Australia
- New frontier Eni Coral in Mozambique



(1) Percentage is based on 71.5 / 340.2 Mtpa (million tonnes per annum) of TechnipFMC delivered and operating / industry operating capacity as of December 31, 2017; source: IHS.



Capital discipline fully aligned with shareholder interests

Disciplined capital spend

- 2019e capital expenditures of \$350M
 - Reduced 13% versus initial guidance
 - Remains below depreciation
- **Expenditures include targeted** growth spend focused on value-enhancing opportunities

Capex reduced 13%

Shareholder distributions

- Quarterly cash dividend: \$0.13/share
 - Current dividend yield¹ of 2.3%
 - Retain flexibility to grow over time
- **Active share repurchase**
 - Completed initial \$500 million share repurchase; announced new \$300 million program (Dec 2018)

Returned \$681 million (2018)

Management compensation

- Long-term incentive compensation aligned with shareholders
 - 60% of incentive pay is performancebased equity
 - Targets include stock performance, return on invested capital (ROIC)
- Compensation plan extends to senior leadership and business units

Incentivized to drive returns

¹ Public market quote from Bloomberg LLP; share price as of March 22, 2019



